

Government of the District of Columbia Child and Family Services Agency



JANUARY 2010 PERFORMANCE SCORECARD (FINAL) - CONTRACTED CHILD PLACEMENT AGENCIES -

Table of Contents

	Contracted Foster Home Capacities of Child Placement Agencies (FY2009)	. 2
	Reconciled Measures	
1.	Family Case Plans	. 5
2.	Child Case Plans	. 6
3.	Visitation – In Home	. 7
4.	Visitation – Foster Care	. 8
5.	Visitation – Siblings	. 9
6.	Visitation – Parent-Child for Reunification	10
7.	Visitation – First Four Weeks	11
8.	Licensed Foster Homes	12
	Scorecard Outcomes and Benchmarks in the Amended Implementation Plan	13

<u>Notes</u>

- 1) In February 2007, US District Judge Thomas F. Hogan approved an Amended Implementation Plan (AIP), which replaces the LaShawn Implementation Plan established by the Federal Court Order in 2003. Expected outcomes and benchmarks in the scorecard were initially derived from the original LaShawn Implementation Plan. CFSA is in the process of refining measures for the scorecard to reflect modified AIP requirements, which are specified on the last two pages of this scorecard. The original Implementation Plan and the entire AIP are available on the CFSA web site.
- 2) Data presented in this scorecard was extracted from reports in FACES, CFSA's client information management system. FACES produces monthly reports to monitor performance data on the 15th of the month following the month of the report. The FACES report number for each outcome is indicated in that respective outcome chart.
- 3) For additional information, please contact Bev-Freda Jackson, Supervisory Data Analyst at (202) 724-7320 or bev-freda.jackson@dc.gov.

Contracted Foster Home Capacities of Child Placement Agencies (FY2009)

Child Placement Agency ¹⁾		Contracted Placement Capacity (Number of Contracted Slots)			
	Traditional	Specialized	Total		
Board of Child Care	60		60		
Boys Town Washington Inc	8	25	33		
Catholic Charities	50		50		
Children's Choice	20	35	55		
Family and Child Services	90	20	110		
Foundation for Home & Community	85	218	303		
Helping Children Grow ²⁾		32	32		
KidsPeace	9	24	33		
Latin American Youth Center	20		20		
Lutheran Social Services ³⁾	113		113		
Martin Pollak Project		63	63		
National Center for Children & Families	43	60	103		
Pressley Ridge		35	35		
Progressive Life Center		65	65		
PSI Family Services	45	110	155		
Seraaj Family Homes		36	36		
		·			

<u>Notes</u>

- This table does not include placement agencies that do not have case management (CM) responsibility.
- 2) Thirty-two (32) placement slots of the 'Helping Children Grow' include 14 slots under the 'medically fragile/complex' placement contract in addition to 18 slots under the 'specialized' placement contract.
- Of the 113 placement slots of the 'Lutheran Social Service', only 68 slots are contracted capacities and the remaining 45 slots are for those youth who are referred by the District of Columbia Refugee Unaccompanied Minors Program (RUMP).

Reconciled Measures

Data presented in the scorecard is extracted from FACES reports generated on the 15th of the month following the month of the report. In some cases, a technical glitch or complication in FACES may have hindered workers from updating information timely and/or accurately, affecting performance data reported in FACES. The table below presents adjusted performance data in those areas for the current mont.

Ageney	Performance Measure	FACES Report	Adjusted Score			
Agency			Total Applicable	Cases in Compliance	Percent	
Board of Child Care	Child Case Plan	CMT163	43	43	100.0%	
	Family Case Plans	CMT164	3	3	100.0%	
Deve Tewn	In-Home Visitation	CMT166	3	2	66.7%	
Boys Town	Foster Care Visitation	CMT165	30	29	96.7%	
	Siblings Visitation	CMT219	9	8	88.9%	
Catholic Charities						
Children's Choice	Foster Care Visitation	CMT165	33	30	90.9%	
Femily Metters	In-Home Visitation	CMT166	10	10	100.0%	
Family Matters	Siblings Visitation	CMT219	19	16	84.2%	
	Child Case Plan	CMT163	305	294	96.4%	
Foundation	In-Home Visitation	CMT166	25	21	84.0%	
	Foster Care Visitation	CMT165	280	240	85.7%	
Helping Children Grow						
KIDS Peace						
LAYC	Foster Care Visitation	CMT165	14	13	92.9%	
Lutheren Cosial Carviaca	In-Home Visitation	CMT166	14	11	78.6%	
Lutheran Social Services	Foster Care Visitation	CMT165	60	55	91.7%	
	Child Case Plan	CMT163	69	69	100.0%	
Martin Pollack	In-Home Visitation	CMT166	18	16	88.9%	
	Foster Care Visitation	CMT165	64	61	95.3%	

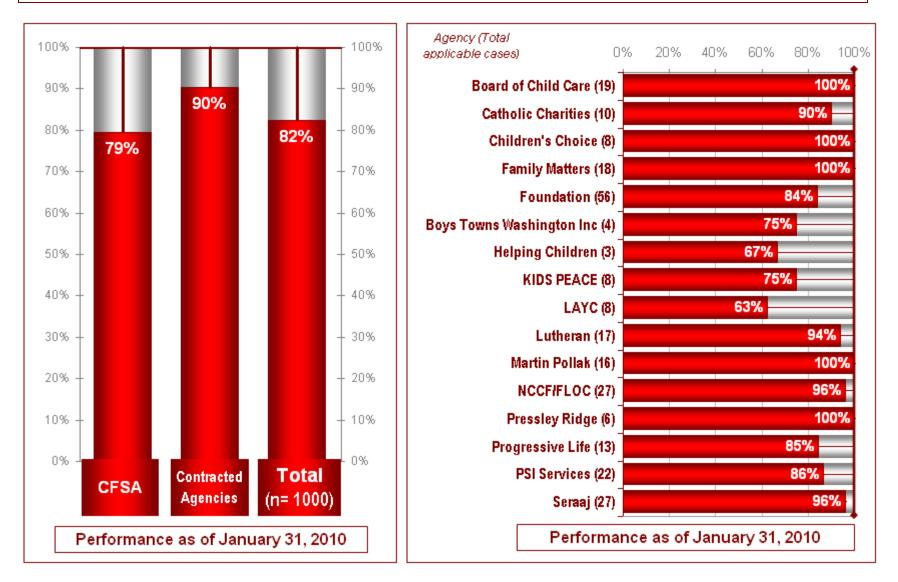
	Family Case Plans	CMT164	26	26	100.0%
	Child Case Plan	CMT163	99	98	99.0%
NCCF	In-Home Visitation	CMT166	22	21	95.5%
	Siblings Visitation	CMT219	15	12	80.0%
	First 4 Weeks Visitation	CMT014	6	6	100.0%
Pressley Ridge					
	In-Home Visitation	CMT166	6	6	100.0%
Drogradojva Lifa	Foster Care Visitation	CMT165	52	50	96.2%
Progressive Life	Parent-Child Visitation	CMT012	12	10	83.3%
	First 4 Weeks Visitation	CMT014	9	9	100.0%
PSI					
Seraaj					

D.C. Child and Family Services Agency (CFSA)

January 2010 Performance Scorecard – Contracted Placement Agencies

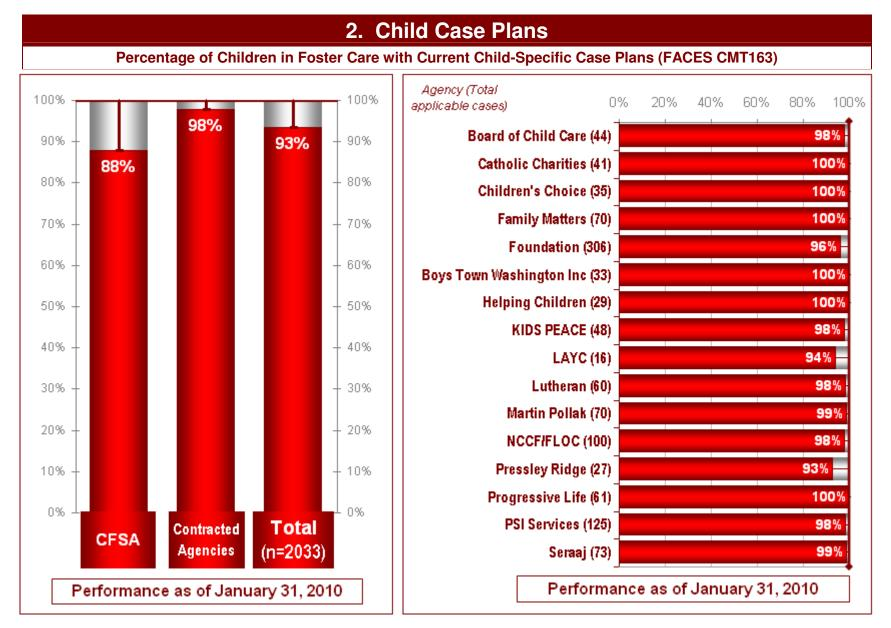
1. Family Case Plans

Percentage of Families with Current Family Case Plans (FACES CMT164)



D.C. Child and Family Services Agency (CFSA)

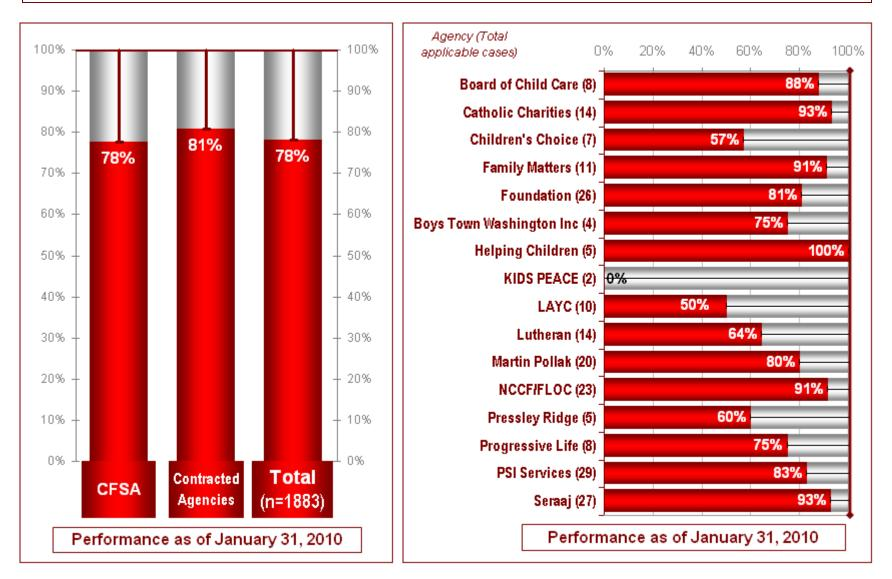
January 2010 Performance Scorecard – Contracted Placement Agencies



January 2010 Performance Scorecard – Contracted Placement Agencies

3. Visitation – In Home

Percentage of Children Remaining at Home who had at least 2 Monthly Visits by Social Worker (FACES CMT166)



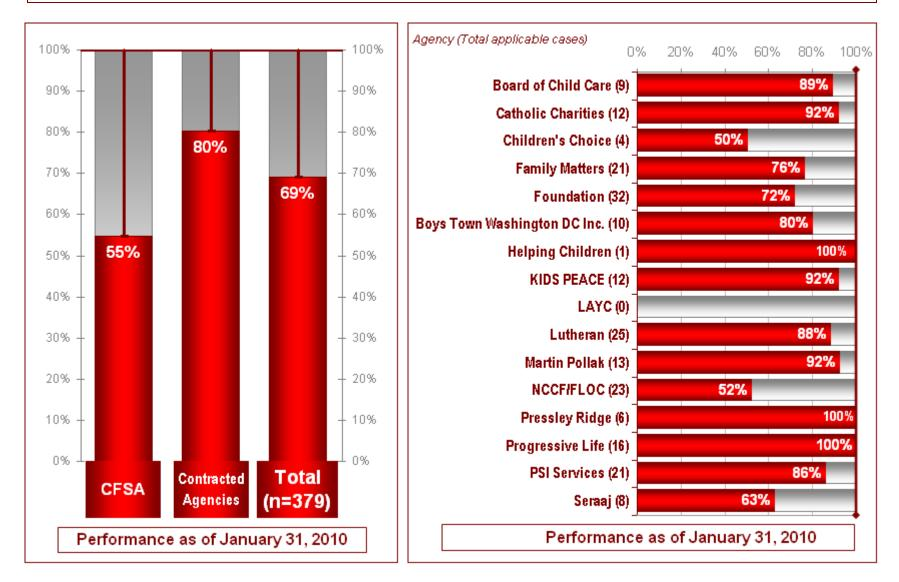
4. Visitation – Foster Care Percentage of Children in Foster Care who had at least 2 Visits by Social Worker (FACES CMT165) Agency (Total 100% 100% 0% 60% 80% 100% 20% 40% applicable cases) 95% Board of Child Care (42) 90% 90% 91% 90% **Catholic Charities (40)** 88% 85% 80% 80% Children's Choice (34) 88% 100% Family Matters (65) 70% + 70% 85% Foundation (283) 60% 60% Boys Town Washington Inc (32) 81% 96% Helping Children (28) 50% 50% 100% KIDS PEACE (45) 40% 40% 87% LAYC (15) 82% Lutheran (60) 30% 30% 94% Martin Pollak (65) 20% 20% 91% NCEF/FLOC (94) 96% Pressley Ridge (26) 10% 10% **Progressive Life (53)** 94% 0% 0% 95% PSI Services (114) Total Contracted CFSA Agencies (n=1930) 96% Seraaj (68) Performance as of January 31, 2010 Performance as of January 31, 2010

Office of Planning, Policy and Program Support (OPPPS)

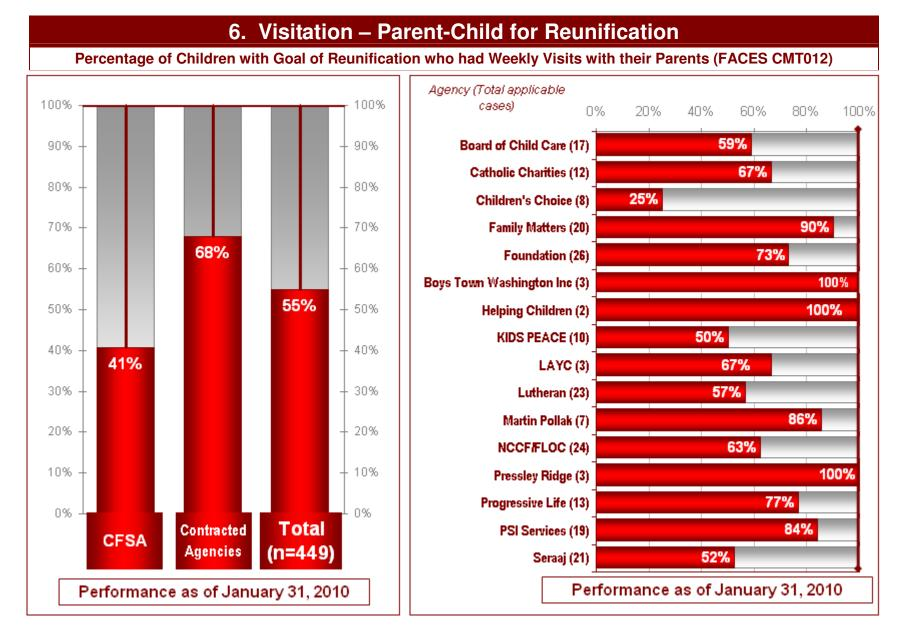
January 2010 Performance Scorecard – Contracted Placement Agencies

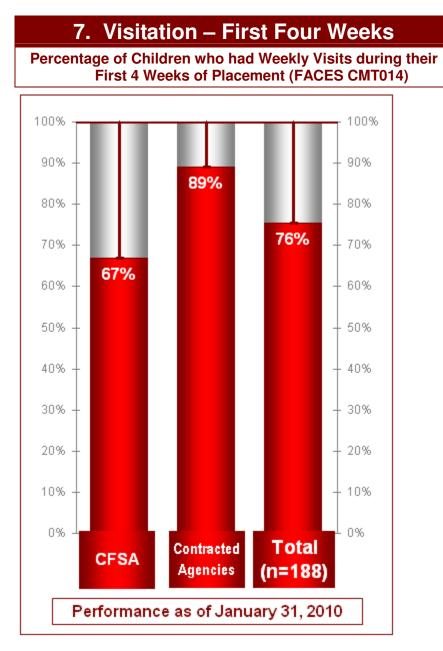
5. Visitation – Siblings

Percentage of Children who had at least Two Visits with Some or All of Their Siblings (FACES CMT219)



D.C. Child and Family Services Agency (CFSA)

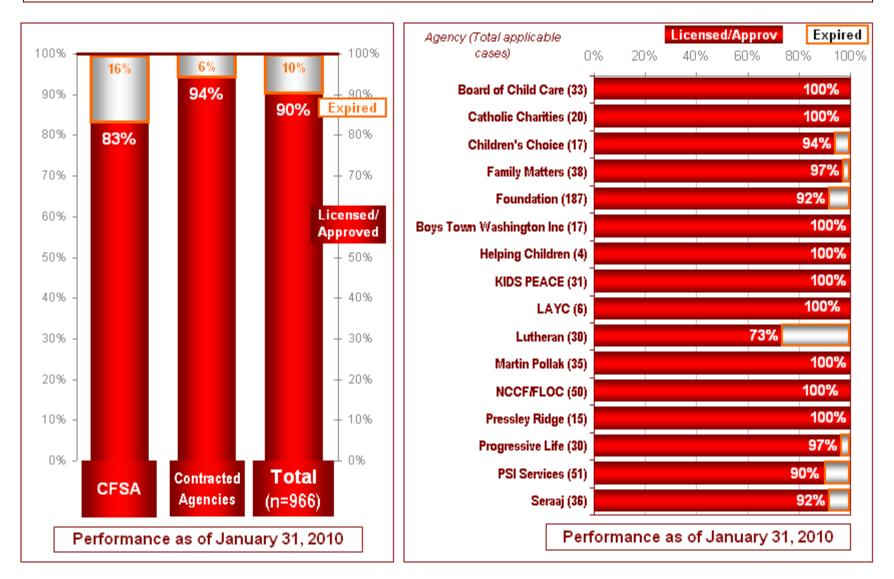




January 2010 Performance Scorecard – Contracted Placement Agencies

8. Licensed Foster Homes

Percentage of Licensed Foster Homes with CFSA Children Placed (FACES PRD133)



Ľ	Scorecard Outcomes and Benchmarks in the Amended Implementation Plan						
No	Scorecard Measure	Outcomes and Benchmark in the Amended Implementation Plan					
1	Case Plans – In-Home	Section I– 17. Case Planning Process Case plans shall be developed within 30 days of the child entering care and shall be reviewed and modified as					
2	Case Plans – Foster Care	necessary at least every six months thereafter, and shall show evidence of appropriate supervisory review of case plan progress.					
3	Visitation – In-Home	Section I– 4. Visitation to Families with In-Home Services A CFSA worker or a qualified worker from a service provider authorized by CFSA shall make twice-monthly visits to families in which there has been substantiated abuse or neglect, with a determination that each child can be maintained safely in the home with services. At least one visit per month shall be in the home, but the second can be at the child's school, day care or elsewhere. Workers are responsible for assessing the safety of each child at every visit and each child must be separately interviewed at least monthly outside of the presence of the caretaker.					
4	Visitation – Foster Care	Section I– 5. Visitation to Children in Out-of-Home Care CFSA or contract social workers with case management responsibility shall make twice-monthly visits to each child in out-of-home care (foster family homes, group homes, congregate care, independent living programs, etc.). At least one visit per month shall be in the home, but the second can be at the child's school, day care or elsewhere. Workers are responsible for assessing the safety of each child at every visit and each child must be separately interviewed at least monthly outside of the presence of the caretaker.					
5	Visitation – Siblings	Section I– 20. Sibling Placement and Visits Children in out-of-home placement should be placed with some or all of their siblings. Children placed apart from their siblings should have at least twice monthly visitation with some or all of their siblings.					
6	Visitation – Parent-Child for Reunification	Section I– 11. Visits Between Parents and Children There shall be weekly visits between parents and children with a goal of reunification unless clinically inappropriate and approved by the Family Court. In cases in which visitation does not occur, the Agency shall demonstrate and there shall be documentation in the case record that visitation was not in the child's best interest, is clinically inappropriate or did not occur despite efforts by the Agency to facilitate it.					

7	Visitation – First Four Weeks of Placement	Section I–6. Visitation for Children Experiencing a New Placement or a Placement Change CFSA or contract agency social workers with case responsibility shall make weekly visits during the first four weeks of placement and twice monthly visits thereafter to each child newly placed in out-of-home care (foster family homes, group homes, congregate care, independent living programs, etc.) or moved to a new placement. Workers are responsible for assessing the safety of each child at every visit and each child must be separately interviewed at least monthly outside of the presence of the caretaker.
8	Licensed Foster Homes	Section I–18. Placement Licensing Children shall be placed in foster homes and other placements that meet licensing and other MFO placement standards and have a current and valid license.