

## Government of the District of Columbia Child and Family Services Agency



# JULY 2013 PERFORMANCE SCORECARD (FINAL) - CONTRACTED CHILD PLACEMENT AGENCIES -

#### **Table of Contents**

•	Contracted Foster Home Capacities of Child Placement Agencies (FY2012)	2
•	Reconciled Measures	3
1.	Visitation – In Home	5
2.	Visitation – Foster Care	6
3.	Visitation – Siblings	7
4.	Visitation – Parent-Child for Reunification	8
5.	Visitation – Weekly Visits	9
6	Health Screenings	10
7.	Placement Stability	11
•	Scorecard Outcomes and Benchmarks in the Amended Implementation Plan	12

#### <u>Notes</u>

- 1) In February 2007, US District Judge Thomas F. Hogan approved an Amended Implementation Plan (AIP), which replaces the LaShawn Implementation Plan established by the Federal Court Order in 2003. Expected outcomes and benchmarks in the scorecard were initially derived from the original LaShawn Implementation Plan. CFSA is in the process of refining measures for the scorecard to reflect modified AIP requirements, which are specified on the last two pages of this scorecard. The original Implementation Plan and the entire AIP are available on the CFSA web site.
- 2) Data presented in this scorecard was extracted from reports in FACES, CFSA's client information management system. FACES produce monthly reports to monitor performance data on the 15th of the month following the month of the report. The FACES report number for each outcome is indicated in that respective outcome chart.
- 3) For additional information, please contact Bev-Freda Jackson, Supervisory Data Analyst at (202) 724-7320 or bev-freda jackson @dc.gov.

## **□** Contracted Foster Home Capacities of Child Placement Agencies (FY2012)

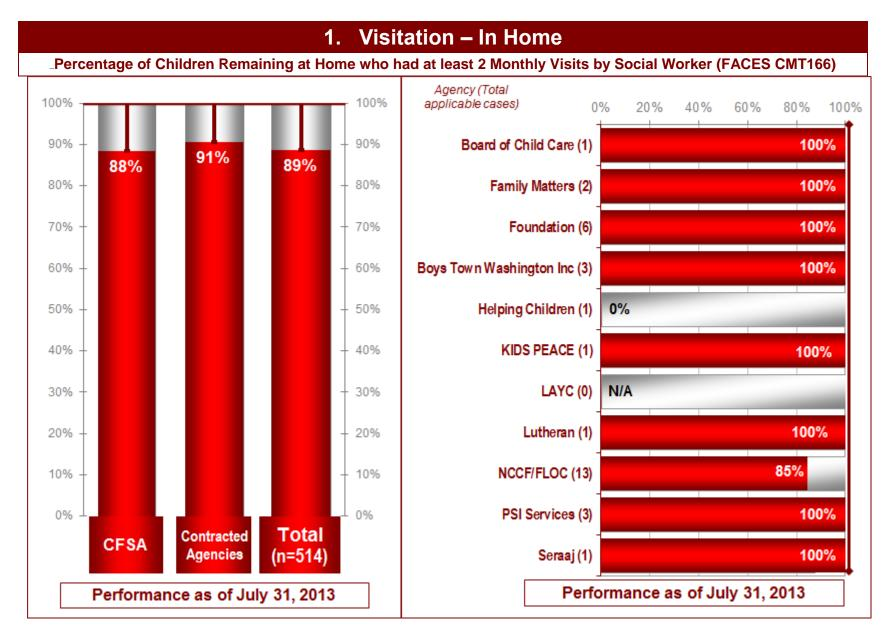
Child Placement Agency			acement Capacity contracted Slots)				
	Traditional	Therapeutic	Specialized	Total			
Board of Child Care	50			50			
Boys Town Washington, Inc.	18	28		46			
Children Guild		20		20			
Family Matters	65	15		80			
Foundations	90	203		293			
Helping Children Grow		14	28	42			
Kids Peace	17	38		55			
Latin American Youth Centers	20	5		25			
Lutheran Social Services	57			57			
Martin Pollak Project		70		70			
National Center for Children & Families	110	66		176			
PSI Family Services	51	83	15	149			
Seraaj Family Homes	40	75	36	151			
TOTAL	528	718	79	1325			

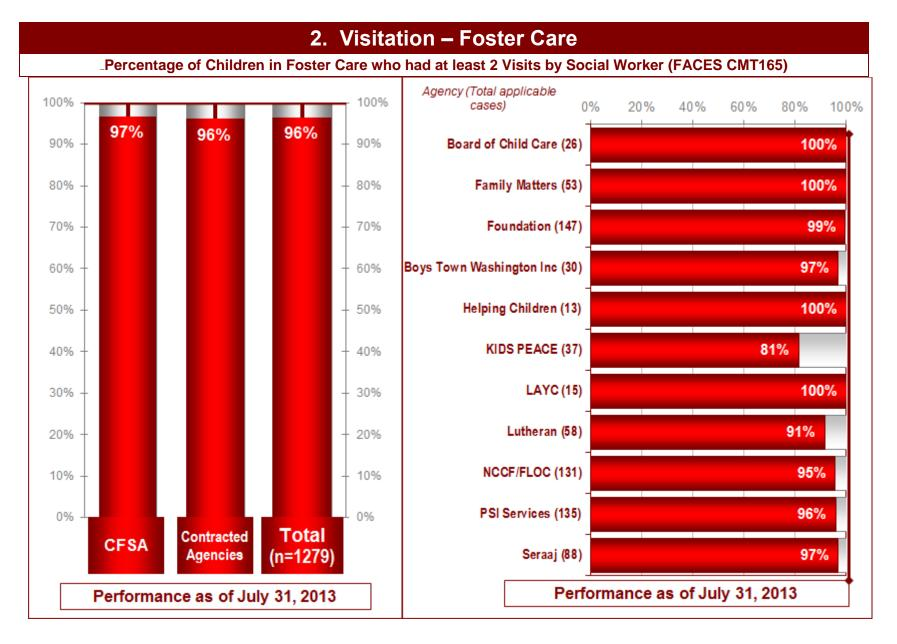
#### Reconciled Measures

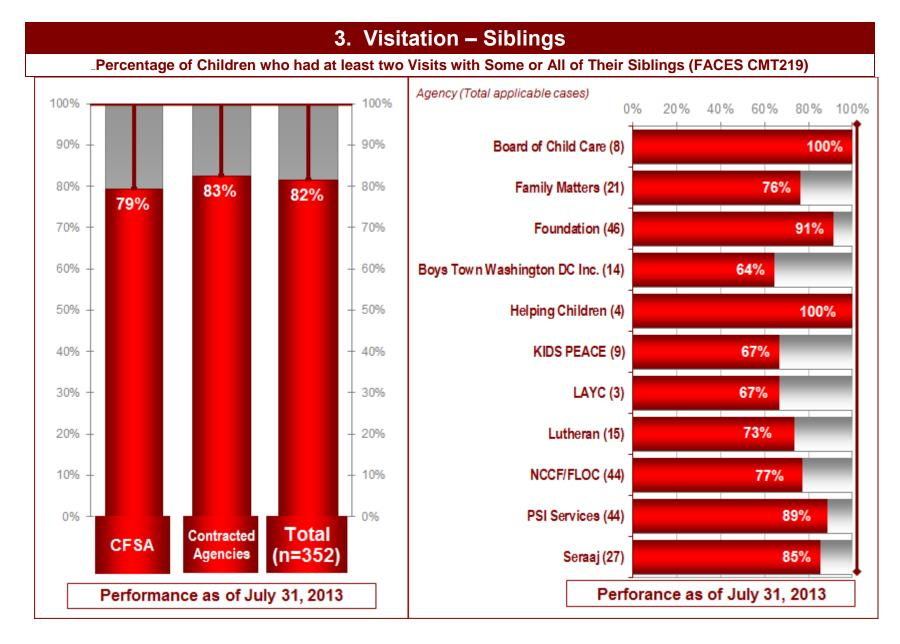
Data presented in the scorecard is extracted from FACES reports generated on the 15th of the month following the month of the report. In some cases, a technical glitch or complication in FACES may have hindered workers from updating information timely and/or accurately, affecting performance data reported in FACES. The table below presents adjusted performance data in those areas for the current month.

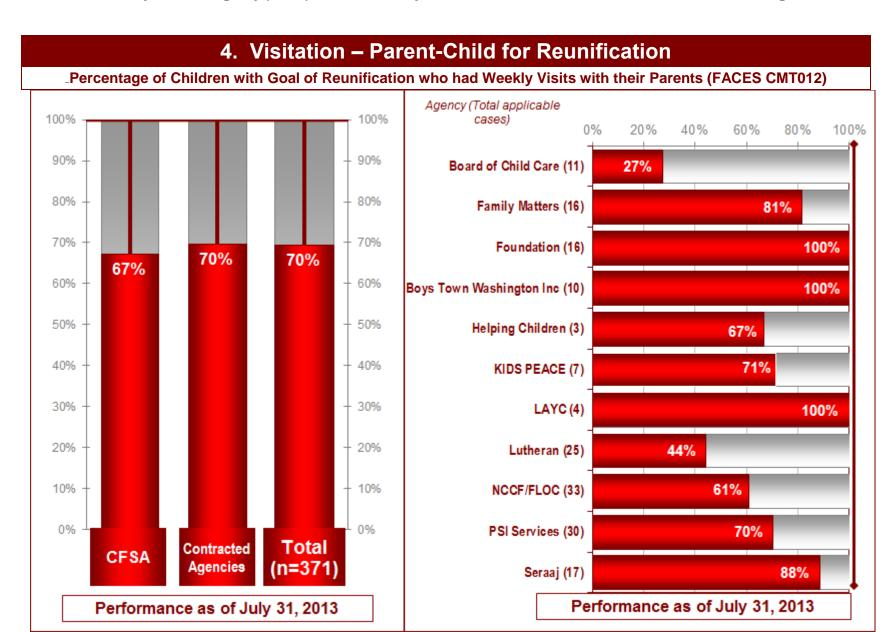
			Adjusted Sco	ore	Parcent
Agency	Performance Measure	FACES Report	Total Applicable	Cases in Compliance	
Board of Child Care	Parent-Child Visitation	CMT012	10	3	30.0%
odard of Child Care	First 4 Weeks Visitation	CMT014	3	3	100.0%
Rove Town	Health Screenings	HTH004	3	3	100.0%
Boys Town	Placement Stability	CMT366	34	20	58.8%
Family Matters	First 4 Weeks Visitation	CMT014	1	0	0.0%
Failing Matters	Placement Stability	CMT366	58	49	84.5%
Foundation	Placement Stability	CMT366	156	116	74.4%
Helping Children Grow					
KIDS PEACE	Placement Stability	CMT366	41	38	92.7%
LAYC					
Lutheran					
NCCF	Placement Stability	CMT366	132	124	93.9%

Agency		Adjusted Score			
	Performance Measure	FACES Report	Total Applicable	Cases in Compliance	Percent
	Foster Care Visitation	CMT165	132	129	97.7%
PSI	First 4 Weeks Visitation	CMT014	13	13	100.0%
FOI	Health Screenings	HTH004	20	19	95.0%
	Placement Stability	CMT366	142	121	85.2%
Seraaj	Placement Stability	CMT366	90	72	80.0%



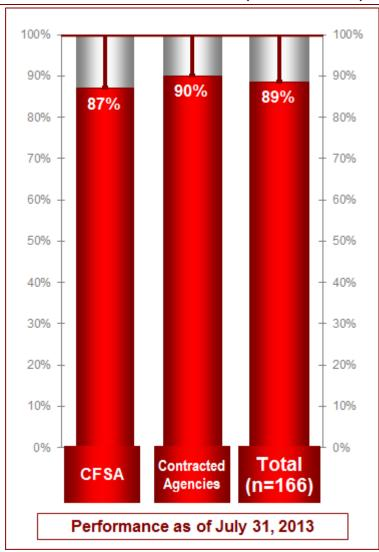






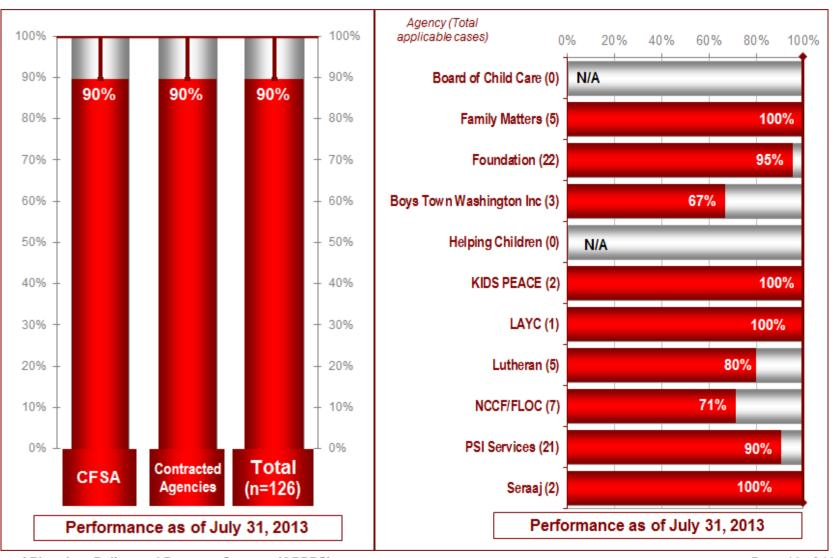
### 5. Visitation – Weekly Visits

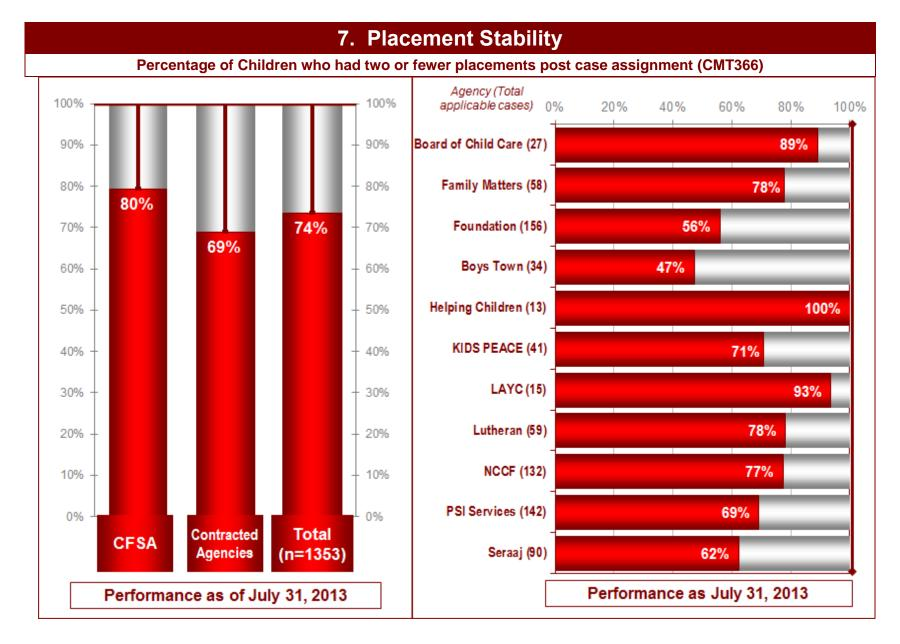
Percentage of Children who had Weekly Visits during their First 4 Weeks of Placement (FACES CMT014)



#### **6 Health Screenings**

Percentage of Children who had a pre-placement health screening (FACES HTH004)





_0	□ Scorecard Outcomes and Benchmarks in the Amended Implementation Plan					
No	Scorecard Measure	Outcomes and Benchmark in the Amended Implementation Plan				
1	Visitation – In-Home	Section I– 4. Visitation to Families with In-Home Services  A CFSA worker or a qualified worker from a service provider authorized by CFSA shall make twice-monthly visits to families in which there has been substantiated abuse or neglect, with a determination that each child can be maintained safely in the home with services. At least one visit per month shall be in the home, but the second can be at the child's school, day care or elsewhere. Workers are responsible for assessing the safety of each child at every visit and each child must be separately interviewed at least monthly outside of the presence of the caretaker.				
2	Visitation – Foster Care	Section I– 5. Visitation to Children in Out-of-Home Care  CFSA or contract social workers with case management responsibility shall make twice-monthly visits to each child in out-of-home care (foster family homes, group homes, congregate care, independent living programs, etc.). At least one visit per month shall be in the home, but the second can be at the child's school, day care or elsewhere. Workers are responsible for assessing the safety of each child at every visit and each child must be separately interviewed at least monthly outside of the presence of the caretaker.				
3	3 Visitation – Siblings  Section I– 20. Sibling Placement and Visits Children in out-of-home placement should be placed with some or all of their siblings. Children placement apart from their siblings should have at least twice monthly visitation with some or all of their siblings.					
4	Visitation – Parent-Child for Reunification  Section I– 11. Visits Between Parents and Children  There shall be weekly visits between parents and children with a goal of reunification unless clini inappropriate and approved by the Family Court. In cases in which visitation does not occur, the shall demonstrate and there shall be documentation in the case record that visitation was not in the child's best interest, is clinically inappropriate or did not occur despite efforts by the Agency to face					
5	Visitation – First Four Weeks of Placement	Section I–6. Visitation for Children Experiencing a New Placement or a Placement Change CFSA or contract agency social workers with case responsibility shall make weekly visits during the first four weeks of placement and twice monthly visits thereafter to each child newly placed in out-of-home care (foster family homes, group homes, congregate care, independent living programs, etc.) or moved to a new placement. Workers are responsible for assessing the safety of each child at every visit and each child must be separately interviewed at least monthly outside of the presence of the caretaker.				

6	Health Screenings	Section I–22. Health and Dental Care:  - Children in foster care shall have a health screening prior to an initial placement or re-entry into care.  - Children in foster care who experience a placement change shall have a replacement health screening	
7	7 Placement Stability  Section I-13. Reduction of Multiple Placements for Children in Care: Children served in foster care during the previous 12 months who were in care months, shall have had two or fewer placements in that 12 month period.		